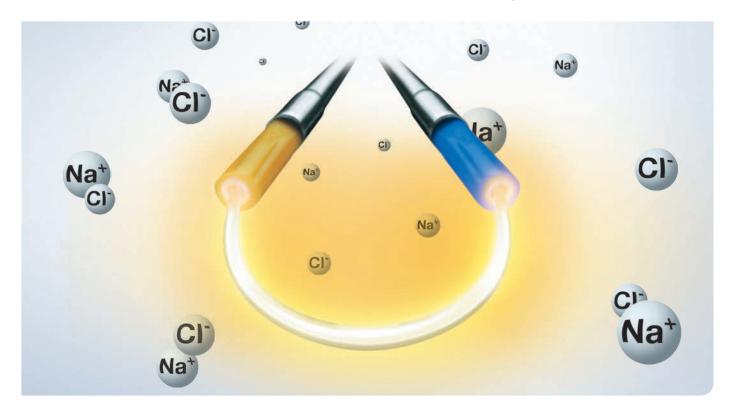


TURIS 2.0 Bipolar resection in saline.



THE NEXT GENERATION IN RESECTION

THE BENEFITS OF TURIS 2.0

Reduced OR times with bipolar safety*

The next generation TURis 2.0 bipolar resection system provides an outstanding variety of resection electrodes. For example, the Large Loop leads to significantly shorter OR times due to its bigger size. At the same time, it maintains all the benefits of bipolar resection in saline.

Continuous plasma activation

The TURis 2.0 bipolar resection system allows for the continuous activation of plasma. Plasma vaporisation with the PlasmaButton provides continuous haemostasis at a fraction of the cost of PVP.

Instant ignition for all bipolar electrodes

The TURis 2.0 bipolar resection system ensures the instant ignition of all bipolar electrodes. Its beauty is easy operation and instant availability of all the benefits of the system.

Smoother pathology

The TURis 2.0 bipolar resection system produces smooth and precise cutting effects, enabling for optimum pathology. Due to minimal thermal spread with bipolar energy, pathology outcomes are optimised and catheterisation times are potentially decreased.








Safety*

- Reduced risk of TUR syndrome***
- · Minimised stimulation of obturator nerve
- Extended operations times way beyond monopolar
- Improved teaching options
- · No need to re-operate

Bloodless

- · Reduced perioperative blood loss due to safe bipolar haemostasis
- · Plasma vaporisation with the haemostasis
- · Enucleation technique allows for



* "TURis offers the patient the same results as monopolar technology, guaranteeing maximum safety without increasing the incidence of ureteral strictures"; Paolo Puppo, France Bertolotto, Carlo Introinim Francesco Germinale, Luca Timossi, Angelo Naselli Journal of Endourology, July 2009

- ** 'Complications and Clinical Outcome 18 Months After Bipolar and Monopolar Transurethral Resection of the Prostate' Tim Fagerström, M.D.,1 Claes R. Nyman, M.D., Ph.D.,1 and Robert G. Hahn, M.D., Ph.D.2
- Journal of Endourology, June 2011

** 'Bipolar Resection in Saline – An Alternative Surgical Treatment for Bladder Outlet Obstruction?'

Dirk P.J. Michielsen, Tibaut Debacker, Veerle De Boe, Caroline Van Lersberghe, Leonard Kaufmann, Johan G. Braeckman, Jean-Jacques Amy, Frans I. Keuppens European Urology, November 2007



- PlasmaButton provides continuous
- potentially blood-free procedure



Time-saving**

- · Self-cleaning effect of loop wire through plasma activation
- · Faster post-operative recovery
- · Potentially decreased catheterisation times

PLASMA VAPORISATION

The PlasmaButton - from laser to plasma vaporisation

- \cdot Plasma vaporisation with the PlasmaButton enables continuous and safe haemostasis
- \cdot Spherical design to match the anatomy for more precise and controlled tissue vaporisation
- \cdot Fast and easy set-up, just as simple as standard resection
- \cdot Short learning curve, due to its similarity to bipolar resection
- \cdot Clear and unobstructed view throughout the operation as neither tissue chips nor laser impulses impair vision
- \cdot The PlasmaButton leads to a smooth post-operative tissue surface
- · Potentially shortened catheterisation and hospital stay
- \cdot A fraction of the cost of PVP

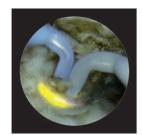


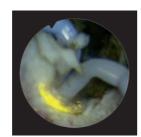
What is plasma?

Plasma is one of the four fundamental states of matter and is created by applying energy to a gas. Molecules are ionised, thus turning the gas into a plasma. Due to its conductivity, the plasma allows the energy to cross at lower energy levels. This effect leads to low operating temperatures and therefore less thermal spread. Tissue is vaporised by a locally confined denaturation process, while surrounding tissue-heating effects are minor. Plasma appears yellow due to the sodium which is dissolved in the saline.

As of today, more than one million successful clinical cases have proved the safety of the TURis 2.0 system.







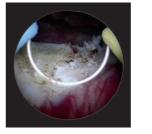


LARGE LOOP RESECTION

The Large Loop – instant ignition and continuous activation

Combining the speed of monopolar resection with bipolar safety, the Large Loop enables a potentially faster and smoother operation also suitable for large prostates.

- \cdot Loop diameter has been extended beyond the size of monopolar loops
- · Three effect options for obtaining the desired coagulation zone
- \cdot Smooth cutting and the best possible pathological samples
- \cdot Virtually no TUR syndrome
- · Less obturator nerve stimulation

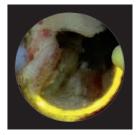




olar loops ne







TRANSURETHRAL ENUCLEATION

The TUEB electrode – transurethral enucleation

The TUEB electrode enables the fast enucleation of larger prostates without having to invest in additional laser technology. Transurethral Enucleation with Bipolar (TUEB) allows for potentially blood-free procedures and a gentle enucleation of the prostate.

- · Reduced risk of TUR syndrome
- · Smooth perioperative pathology outcome
- · Reduced blood loss due to safe bipolar haemostasis



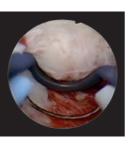
What is transurethral enucleation?

For the treatment of large prostates, TUEB can be seen as an alternative to laser enucleation of the prostate. This revolutionary technique for the removal of the prostate utilises the natural anatomy by virtually peeling the prostate tissue out of the capsule. The TUEB electrode's wire loop is only used to locate the layers and coagulate any bleeding - should this occur. Once the right layers have been located, the black runner is used to gently peel off the prostate lobes as a whole. The lobes are then pushed into the bladder, where they are cut and eventually removed. TUEB potentially produces the same functional results as the current standard treatment while reducing operating times for large prostates and - at the same time - keeping intra-operative blood loss to a minimum.









ESG-400 – INTELLIGENT HF TECHNOLOGIES

The award-winning OES Pro resectoscopes and the established range of TURis electrodes can now be powered by the latest generation universal HF generator - the ESG-400.

- · Large illuminated touch screen panel
- Simple preset functions for up to 39 memory spaces
- · Automated saline detection to ensure a safe procedure
- · Leakage protection sensor to permanently ensure the highest degree of safety for the user and patient

High Power Cut Support (HPCS) - optimising resection in saline

HPCS facilitates instant and smooth cutting and reduces the risk of thermal spread. This intelligent function optimises the cutting process by applying power only until the spark is ignited.

Fast Spark Monitor (FSM) – constant cutting quality

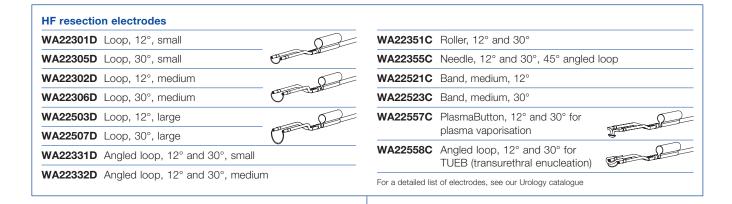
The FSM ensures that only the amount of power necessary for the desired tissue effect is supplied by measuring the actual impedance, voltage and current 4,000 times per second in a closed loop system. This facilitates a smooth cut through fatty and highly vascularised tissue, even in changing tissue conditions.

Three effect options - control the coagulation zone

In order to get the desired tissue results, three effects can be applied. These effects ensure having the right haemostasis or cutting power at the right moment.

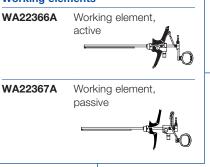



TURIs 2.0





Working elements





	Inner sheath		
A22040*	For 26 Fr. outer sheath		
A22041	For 27 Fr. outer sheath		
	Outer sheath		
A22026A	26 Fr., 2 stopcocks, rotatable		
A22021A	27 Fr., 2 stopcocks, rotatable		
Continuous	s-flow resectoscope		
	Inner sheath		
A22040*	For 26 Fr. outer sheath		
A22041*	For 27 Fr. outer sheath	a	
	Outer sheath		
4 0 0 0 7 4	26 Fr., 2 vertical stopcocks, fixed		
A22027A	27 Fr., 2 vertical stopcocks, fixed		
A22027A A22023A	27 Fr., 2 vertical stopcocks, fixed		

A22041*	Resection sheath,		
	Irrigation port		
A22051A	1 stopcock, rotatable	凉	
A22052A	1 luer-lock connector, rotatable		
A22053A	2 horizontal stopcocks, rotatable		
A22054A	1 vertical stopcock, fixed		
A22055A	1 vertical luer-lock connector, fixed		

Resectoscope with intermittent irrigation			
A22014*	Resection sheath, inte irrigation, 24 Fr.	ermittent	

*Add A or T to the article number for the desired obturator: A220xxA standard obturator A220xxT obturator with deflecting tip

Specifications, design and accessories are subject to change without any notice or obligation on the part of the manufacturer.



OLYMPUS EUROPA SE & CO. KG

Postbox 10 49 08, 20034 Hamburg, Germany Wendenstrasse 14–18, 20097 Hamburg, Germany Phone: +49 (0)40 237 730, Fax: +49 (0)40 230 761 www.olympus-europa.com